Student Book

Happy Hearts US is a three-level course for young children learning English for the first time.


- Student Book (with press outs and stickers)
- Activity Book
- Teacher's Edition (with extra photocopiable resources)
- Flashcards
- Story Cards
- Interactive Poster
- Kenny Puppet

- Teacher's Resource CD-ROM
- Audio CD
- Songs CD
- DVD
- Interactive Whiteboard Software


Also available:


- Happy Hearts US Starter
- Happy Hearts US 2

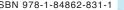
Recommended for use with Happy Hearts US



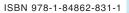
Express Publishing















Published by Express Publishing

Liberty House, Greenham Business Park, Newbury, Berkshire RG19 6HW, United Kingdom Tel.: (0044) 1635 817 363 Fax: (0044) 1635 817 463 email: inquiries@expresspublishing.co.uk www.expresspublishing.co.uk

© Jenny Dooley - Virginia Evans, 2009

Color Illustrations: © Express Publishing, 2009

Illustrated by Jim Biggins, Alexandra Lewis © Express Publishing, 2009

Original music composed by Ted and Taz © Express Publishing, 2009

First published 2009 Fourth impression 2012

Made in EU

All rights reserved. No part of this publication may be reproduced, stored in a retrieval system, or transmitted in any form or by any means, electronic, photocopying or otherwise, without the prior written permission of the publishers.

This book is not meant to be changed in any way.

ISBN 978-1-84862-831-1

Acknowledgements

We would like to thank all the staff at Express Publishing who have contributed their skills to producing this book. Thanks for their support and patience are due in particular to: Meryl Philips (Editor in Chief), Julie Rich (senior editor); Alex Barton (senior production controller) and the Express Publishing design team; and Anna Klein, Emily Newton, Kevin Harris, Daniel Parker, Erica Thompson, and Timothy Forster. We would also like to thank those institutions and teachers who piloted the manuscript, and whose comments and feedback were invaluable in the production of the book. Special thanks to Gina, Chris, and Dennis who took part in the recording.

Every effort has been made to trace all the copyright holders. If any have been inadvertently overlooked, the publishers will be pleased to make the necessary arrangements at the first opportunity.

1 Hello, Kenny!





















Lesson 1

- Hello, everyone. (Track 02)
- Play What's in my basket?
- Listen to *The thirsty cat* song. (Track 08)
- Play Quick Response.

Worksheet 1 page 5

- Circle what's different in each row.
- Listen to *The thirsty cat* song and point to the thirsty, hungry, and sleepy Kenny. (Track 08)
- Bye-bye, everyone. (Track 06)

Lesson 2


- Remove the Kenny press out.
- Sing The thirsty cat song. (Track 08)

The thirsty cat (Track 08) (Tune: The wheels on the bus)

The thirsty cat goes
Slurp, slurp, slurp,
Slurp, slurp, slurp,
Slurp, slurp, slurp.
The thirsty cat goes
Slurp, slurp, slurp,
All day long!

The hungry cat goes
Gulp, gulp, gulp,
Gulp, gulp, gulp,
Gulp, gulp, gulp.
The hungry cat goes
Gulp, gulp, gulp,
All day long!

The sleepy cat goes Snore, snore, snore, Snore, snore, snore, Snore, snore, snore. The sleepy cat goes Snore, snore, snore, All day long!



Lesson 3


- Hello, everyone. (Track 02)
- Play What's in my basket?
- Listen to the I'm a little kitten song. (Track 10)
- Play Yes or No!

Worksheet 2 page 7

- Trace Kenny's mouth and tummy.
- Listen to the I'm a little kitten song and point to Kenny's tummy and mouth. (Track 10)
- Bye-bye, everyone. (Track 06)

I'm a little kitten (Track 10) (Tune: I'm a little teapot)

I'm a little kitten,
Small and round.
Here is my tummy,
Here is my mouth!
When I'm very hungry
Hear me shout:
Meow! Meow! Meow! Meow!




Lesson 4

- Hello, everyone. (Track 02)
- Play What's in my basket?
- Listen to the I'm a little kitten song. (Track 10)
- Play Big! Small!

Worksheet 3 page 9

- Circle the small cats.
- Bye-bye, everyone. (Track 06)





Lesson 5

- Hello, everyone. (Track 02)
- Play What's in my basket?
- Listen to the *Touch your eyes* song. (Track 12)
- Play Kenny Says.

Worksheet 4 page 11

- Match and color.
- Listen to the *Touch your eyes* song and point to Kenny's actions. (Track 12)
- Bye-bye, everyone. (Track 06)

Lesson 6 – Toy Box

• Make your own cat mask.


Touch your eyes (Track 12)

Touch your eyes,
Then clap your hands!
Touch your eyes,
Then clap your hands!

Touch your ears,
Then clap your hands!
Touch your ears,
Then clap your hands!

Touch your nose,
Then clap your hands!
Touch your nose,
Then clap your hands!







Lesson 7

- Hello, everyone. (Track 02)
- Listen to the *Happy little cat!* story. (Track 14)

Worksheets 5, 6 pages 13-15

- Find the stickers.
- Trace the fish.
- Bye-bye, everyone. (Track 06)

Lesson 8

- Let's look at the story again.
 (Track 14)
- Play Meow! Purr!

Happy little cat! (Track 14)

Story Card 1

Poor little cat.
Thirsty little cat.
"Come to the kitchen!"
says Billy.
"Have some milk!"
"This is your milk,"

Story Card 2

says Molly.

Meow goes the cat.

Purr goes the cat.

Happy little cat.

Messy little cat!

Story Card 3

Poor little cat.
Hungry little cat.
"Come to the kitchen!"
says Billy.
"Have some fish!"
"This is your fish,"
says Molly.

Story Card 4

Meow goes the cat.

Purr goes the cat.

Happy little cat.

Messy little cat!

Story Card 5

Poor little cat.
Sleepy little cat.
"Come next to the fire,"
says Billy.
"Here's a nice bed for your
sleepy head!" says Molly.
Meow goes the cat.
Purr goes the cat.
Happy little cat.
Noisy little cat!